

IUPUI 2019 End of First Semester Report

Institutional Research and Decision Support

OVERVIEW

Jessicah Rauch Institutional Research Coordinator 317-278-2047 jtrauch@iupui.edu

Michele J. Hansen Assistant Vice Chancellor 317-278-2618 mjhansen@iupui.edu **Purpose**: The End-of-First Semester Survey was designed to assess first-time, first-year student's perceptions, self-reported learning, experiences, and reasons for choosing not to re-enroll at IUPUI. The survey examined many different aspects of students' life and academic experiences and provides insights into their first semester of college at IUPUI.

Methods: Institutional Research and Decision Support administered the survey December 2019 to all first-time beginning students enrolled at IUPUI. A total of 788 students responded with a reponse rate of 20.9%. Amazon gift cards valued at \$100 were used an an IRB approved research incentive.



Institutional Research and Decision Support

301 University Boulevard INAD 4053 Indianapolis, IN 46202

Table of Contents

Table of Contents

Overall Report	4
Respondent Characteristics	4
Executive Summary	5
Sense of Belonging	6
Organizational Commitment	7
Self-Efficacy	8
Growth Mindset/Support	
Satisfaction of Services/Experiences at IUPUI	10
High-Impact Practices	11
IUPUI Profiles of Learning for Undergraduate Success (PLUS)	12
Hours Spent on Activities	
Plans for Next Semester	
Intent to Transfer	
Plan to Re-Enroll at IUPUI Next Semester	14
Reasons Not Returning/Transferring from IUPUI	15
Reasons Why Planning to Return	
Other Reasons Planning to Return	
Most Valuable Aspects of IUPUI Experience	17
Least Valuable Aspect of IUPUI Experience	
Where Students Plan to Transfer	
Comparisons Between Underrepresented and Not Underrepresented Groups	
Black/African American Report	
Respondent Characteristics	
Sense of Belonging	
Organizational Commitment and Self-Efficacy	
Growth Mindset/Support	
Satisfaction of Services/Experiences at IUPUI	
High-Impact Practices and Profiles of Learning for Undergraduate Success (PLUS)	
Hours Spent on Activities	
Plans for Next Semester	
Intent to Transfer	
Plan to Re-Enroll at IUPUI Next Semester	
Reasons Not Returning/Transferring from IUPUI	30
Reasons Why Planning to Return	
Hispanic/Latinx Report	
Respondent Characteristics	
Sense of Belonging	
Organizational Commitment and Self-Efficacy	
Growth Mindset/Support	
Satisfaction of Services/Experiences at IUPUI	
High-Impact Practices and Profiles of Learning for Undergraduate Success (PLUS)	
Hours Spent on Activities	
Plans for Next Semester	
Intent to TransferPlan to Re-Enroll at IUPUI Next Semester	
Reasons Not Returning/Transferring from IUPUI	
Reasons Why Planning to Return	

Overall Respondents

Respondent vs All Invited Characteristics

	All Respondents	All Invited
Female	515 (65.4%)	2,155 (57.3%)
Male	273 (34.6%)	1,607 (42.7%)
White	486 (61.7%)	2,433 (64.7%)
Asian	46 (5.8%)	198 (5.3%)
Black/African-American	68 (8.6%)	339 (9.0%)
American Indian/Alaska Native	1 (0.1%)	2 (0.1%)
Hispanic/Latinx	105 (13.3%)	503 (13.4%)
Native Hawaiian/Other Pacific Island	0 (0.0%)	1 (0.0%)
International	29 (3.7%)	65 (1.7%)
Two or More Races	49 (6.2%)	213 (5.7%)
Missing Information	4 (0.5%)	8 (0.2%)
Liberal Arts	53 (6.7%)	189 (5.0%)
ENGT	67 (8.5%)	385 (10.2%)
Science	119 (15.1%)	443 (11.8%)
Dentistry	0 (0.0%)	4 (0.1%)
Business	37 (4.7%)	176 (4.7%)
Health & Human Sciences	26 (3.3%)	127 (3.4%)
Informatics	25 (3.2%)	101 (2.7%)
Education	16 (2.0%)	47 (1.2%)
SPEA	11 (1.4%)	56 (1.5%)
Public Health	7 (0.9%)	21 (0.6%)
Herron	24 (3.0%)	120 (3.2%)
University College	401 (50.9%)	2,081 (55.3%)
Philanthropy	2 (0.3%)	12 (0.3%)
N	788	3,762
Response Rate	20.9%	

- Participants approximate the demographic characteristics of the 2019 Beginner Cohort students at IUPUI as a whole.
- Female students were more likely to respond to the survey, making up 65% of respondents.
- Half of respondents were University College students.

Sense of Belonging/Organizational Commitment

- 84% of respondents agreed that the IUPUI campus community has made them feel welcome.
- 82% of respondents agreed that they feel a sense of belonging to IUPUI.

Self-Efficacy and Growth Mindset/Support

- Respondents rated themselves highest in their ability to work with others that are different from them, 98% rated themselves at least average compared to the average person.
- Students rated themselves lowest compared to others on emotional health, study skills, and self-confidence (related to social activities).
- 94% of respondents agreed they can improve their academic ability if they work hard enough.
- 91% of respondents agree there are instructors at IUPUI who care about their learning.

Satisfaction of Services/Experiences at IUPUI

- 82% of respondents were satisfied with their overall academic experience at IUPUI.
- Students were least satisfied with the following: quality of food services/options, availability of on-campus housing, their on-campus job and quality of on-campus housing.

High Impact Practices

• Slightly less than half of the respondents have already participated in community service or volunteer work (40.6%) and about one-third have participated in a learning community or some other formal program where groups of students take two or more classes together (37.3%).

IUPUI Profiles of Learning for Undergraduate Success (PLUS)

- Respondents were most confident that they can effectively work with people from different backgrounds (e.g., races, ethnicities, religions, socioeconomic backgrounds, cultural, or sexual orientations).
- Students are least confident in their ability to write a well-organized final report/paper and prepare a formal oral presentation to communicate ideas and information.

Hours Spent on Activities

- 27% of respondents reported working off-campus more than 15 hours a week during their first semester.
 - o 6% of respondents reported working on-campus more than 15 hours a week during their first semester.

Plans for Next Semester

- 92% of respondents planned to re-enroll at IUPUI next semester.
- The top five reasons respondents indicated why they planned <u>not to return to IUPUI</u> next semester were as follows: personal emotional/mental health reasons, don't feel like they belong at IUPUI, lack of sense of community, lack of campus life and activities, and lack of friends.

Most/Least Valuable Aspects of IUPUI Experience

- The top themes that emerged when students were asked to report the most valuable aspects of their IUPUI
 experience were the friends they made, their professors/instructors, and the support/resources they get on
 campus.
- The top themes that emerged when students were asked to report the least valuable aspects of their IUPUI
 experience was the campus food, not making friends/having no campus social life, and parking/commuting.

Where Students Plan to Transfer

• Of the respondents that indicated they intend to transfer, most plan to transfer to Indiana University-Bloomington.

Comparisons Between Underrepresented and Not Underrepresented Groups

 Lack of campus life and activities was the number one reason for not returning given by underrepresented students while personal emotional/mental health reasons was the number one reason for not underrepresented students.

Sense of Belonging

- 84% of respondents agree the IUPUI campus community has made them feel welcome.
- 82% of respondents agree they feel a sense of belonging to IUPUI.
- 76% of respondents agree they have formed close friendships with other students attending IUPUI.
 - 75% of respondents agree they have formed close friendships with <u>other students in my academic major or school</u>

Sense of Belonging

Please rate your level of agree						Neither			
			Strongly Disagree	Moderately Disagree	Slightly Disagree	Disagree nor Agree	Slightly Agree	Moderately Agree	Strongly Agree
	N	Mean				Percentages			
The IUPUI campus community has made me feel welcome	785	5.76	2.2	2.0	2.8	9.0	15.3	32.0	36.7
I feel a sense of belonging to IUPUI	788	5.51	3.8	2.9	4.3	7.1	20.1	33.0	28.8
I feel that I am a member of the IUPUI community	786	5.45	3.8	2.4	4.7	8.4	22.9	29.9	27.9
I see myself as part of the IUPUI community	785	5.45	3.9	2.5	5.1	8.9	21.0	28.9	29.6
I feel that I fit right in on campus	786	5.44	4.1	2.0	5.2	10.6	19.8	29.0	29.3
I have formed close friendships with other students attending IUPUI	772	5.40	6.0	4.1	6.0	8.0	16.5	22.8	36.7
I feel a sense of belonging within the school of my academic major	772	5.38	4.7	2.7	5.7	11.7	19.3	23.7	32.3
I have a network of peer support at IUPUI	772	5.38	4.1	4.1	4.8	8.7	22.0	26.8	29.4
I feel like there is a community I belong to at IUPUI	770	5.29	4.0	4.2	7.1	11.2	18.8	26.4	28.3
My experience with IUPUI is aligned with my expectations in terms of what the college experience should be	786	5.28	3.9	5.3	6.6	10.4	17.7	28.0	28.0
I have formed close friendships with other students in my academic major or school	771	5.08	7.0	5.7	8.9	10.5	15.7	22.8	29.3

¹⁼Strongly Disagree, 2=Moderately Disagree, 3=Slightly Disagree, 4=Neither Disagree nor Agree, 5=Slightly Agree, 6=Moderately Agree, 7=Strongly Agree

Organizational Commitment

• 82% of respondents are proud to tell others they go to school at IUPUI, and 76% reported it is important to them to graduate from IUPUI, rather than from another university.

Organizational Commitment

Please rate your level of agre	Please rate your level of agreement with each statement.										
	N	Mean	Strongly Disagree	Moderately Disagree	Slightly Disagree	Neither Disagree nor Agree Percentages	Slightly Agree	Moderately Agree	Strongly Agree		
I am proud to tell others I am going to school here	765	5.85	2.9	1.7	2.6	10.8	11.4	23.8	46.8		
I am extremely glad that I chose IUPUI over other colleges	765	5.68	3.1	3.8	3.9	10.1	12.8	22.9	43.4		
It is important for me to graduate from IUPUI (e.g., rather than from another university)	764	5.62	4.6	2.7	2.7	14.0	11.8	19.9	44.2		

1=Strongly Disagree, 2=Moderately Disagree, 3=Slightly Disagree, 4=Neither Disagree nor Agree, 5=Slightly Agree, 6=Moderately Agree, 7=Strongly Agree



Self-Efficacy

- When rating themselves compared to the average person their age, respondents rated themselves highest in their ability to work with others that are different from them, with 98% rating themselves at least average.
 - Respondents rated themselves lowest on emotional health, with 27% rating themselves below average or lower.

Self-Efficacy

Rate yourself on each of the following traits	as com	pared to th	e average po	erson your ag	e.		
			Lowest 10%	Below Average	Average	Above Average	Highest 10%
	N	Mean			Percentages		
Ability to work with others that are different from you	761	3.91	0.1	1.7	28.0	47.0	23.1
Academic ability	760	3.69	0.3	2.9	38.0	45.4	13.4
Leadership ability	758	3.61	1.3	9.9	33.5	37.2	18.1
Writing ability	758	3.56	0.1	7.3	41.4	39.3	11.9
Motivation for college work	757	3.44	2.6	9.2	42.9	31.4	13.7
Self-confidence (related to intellectual or academic activities)	760	3.42	2.6	12.6	40.7	28.3	15.8
Ability to seek out appropriate academic help	759	3.41	1.7	13.7	40.2	30.4	14.0
Ability to manage finances	760	3.39	2.1	14.7	41.1	26.4	15.7
Mathematical ability	760	3.34	2.6	15.9	38.2	31.6	11.7
Physical health	760	3.31	1.4	13.6	48.6	25.9	10.5
Self-confidence (related to social activities)	759	3.23	4.5	19.8	37.7	24.6	13.4
Study skills	757	3.17	2.8	17.8	47.6	23.2	8.6
Emotional health	759	3.07	6.1	20.6	43.6	19.8	10.0

¹⁼Lowest 10%, 2=Below Average, 3=Average, 4=Above Average, 5=Highest 10%

Growth Mindset/Support

- 94% of respondents agree they can improve their academic ability if they work hard enough.
- 91% of respondents agree there are instructors at IUPUI who care about their learning.

Growth Mindset/Support

Please rate your level of agreement	with e	acii siai	ement.			Neither			
			Strongly Disagree	Moderately Disagree	Slightly Disagree	Disagree nor Agree	Slightly Agree	Moderately Agree	Strongly Agree
	N	Mean				Percentages			
I believe that I can improve my academic ability if I work hard enough	748	6.24	0.4	0.4	0.7	4.8	13.9	27.1	52.7
There are instructors at IUPUI who care about my learning	745	6.07	0.5	1.2	0.9	6.8	16.1	27.7	46.7
There are instructors/staff at IUPUI who want to help me attain my personal goals	745	5.87	0.8	1.2	2.7	10.3	18.4	23.9	42.7
An instructor has provided useful and clear feedback on my learning	746	5.81	1.3	1.9	2.0	8.7	20.5	26.5	39.0
There are instructor/staff at IUPUI who care about me as a person	747	5.71	2.0	1.3	2.9	13.5	17.1	23.8	39.2
I have been encouraged by an instructor	746	5.69	1.3	1.5	2.8	9.8	23.7	27.5	33.4
Most staff IUPUI seem to believe that students have a certain amount of academic ability and that students really can't do much to change it*	748	4.64	6.4	7.0	9.5	25.9	15.1	17.2	18.9
Most instructors at IUPUI seem to believe that students have a certain amount of academic ability and that students really can't do much to change it*	747	4.61	7.0	6.2	11.2	24.4	15.5	17.0	18.7
You have a certain amount of academic ability and you really can't do much to change it*	747	4.51	8.2	8.4	13.4	15.4	21.2	15.8	17.7
My fellow students at IUPUI seem to believe that students have a certain amount of academic ability and that students really can't do much to change it.*	746	4.22	6.2	9.2	16.2	28.2	16.0	13.5	10.7

¹⁼Strongly Disagree, 2=Moderately Disagree, 3=Slightly Disagree, 4=Neither Disagree nor Agree, 5=Slightly Agree, 6=Moderately Agree, 7=Strongly Agree *Items were reverse recoded so disagreement with the statement is a more positive indication.

Satisfaction of Services/Experiences at IUPUI

- 82% of respondents are satisfied with their overall academic experience at IUPUI.
- Only 45% of respondents reported being satisfied with the quality of food services/options.

Satisfaction Levels

Rate your level of satisfaction in the following are	eas						
	N	Mean	Very Dissatisfied	Dissatisfied	Neutral rcentages	Satisfied	Very Satisfied
The general helpfulness of IUPUI staff	725	4.16	0.4	3.0	13.8	45.9	36.8
• .		4.15	1.2				
Overall academic experience at IUPUI	731	4.15	1.2	2.9	13.5	44.9	37.5
Overall quality of instructors/faculty members at IUPUI	726	4.05	1.5	4.1	16.0	44.4	34.0
Academic advising in your major department or school	708	4.05	2.4	5.1	19.2	31.5	41.8
Tutoring, Coaching, and other academic support services	673	4.02	0.6	1.8	25.3	39.5	32.8
Peer mentoring experiences	668	4.02	0.6	3.6	25.3	34.0	36.5
Quality of technology in the classroom to promote learning	719	4.01	1.0	4.6	18.2	45.1	31.2
Quality of classroom environment (lighting, heating/cooling, cleanliness, comfort of seats, etc.)	730	3.98	1.5	5.9	18.6	41.1	32.9
Opportunities to join clubs/organizations	717	3.98	1.7	5.7	20.4	37.2	35.0
Information about career and job opportunities	719	3.96	1.0	5.3	21.4	41.7	30.6
Career Services in your major department or school	673	3.95	1.0	2.7	28.1	37.1	31.1
Campus activities and events	715	3.93	1.8	5.3	22.8	37.9	32.2
Academic advising in University College	605	3.91	1.7	6.0	25.5	33.9	33.1
Career Services in University College	573	3.86	1.6	3.1	32.6	33.3	29.3
Overall social experiences at IUPUI	730	3.74	4.5	8.5	25.2	32.5	29.3
Quality of on-campus housing	540	3.54	5.0	10.7	30.0	33.9	20.4
On-campus jobs	516	3.45	6.4	9.5	38.8	23.6	21.7
Availability of on-campus housing	556	3.44	7.4	11.2	30.2	32.7	18.5
Quality of Food Services/Options	692	3.17	15.2	15.5	24.4	27.5	17.5

¹⁼Very Dissatisfied, 2=Dissatisfied, 3=Neutral, 4=Satisfied, 5=Very Satisfied

High-Impact Practices

- Nearly half of the respondents have already participated in community service or volunteer work (40.7%) and about one-third have already participated in a learning community or some other formal program where groups of students take two or more classes together (37.3%).
- 80% of respondents plan to do a practicum, internship, field experience, co-op experience, or clinical assignment before graduating from IUPUI.

High-Impact Practices

Which of the following have you done or do you plan to do bef	ore you	graduate fr	om IUPUI?		
		Done	Plan to Do	Do Not Plan to Do	Have Not Decided
	N		Perd	centage	
Community service or volunteer work	716	40.6	43.3	3.6	12.4
Participate in a learning community or some other formal program where groups of students take two or more classes together	716	37.3	27.9	16.1	18.7
Participate in student club or organization	716	33.7	48.2	4.5	13.7
Complete an electronic portfolio	715	25.0	39.4	13.0	22.5
Get a job on-campus	715	9.9	40.1	21.1	28.8
Work on a research project with a faculty member outside of course or program requirements	715	6.7	47.8	15.2	30.2
Practicum, internship, field experience, co-op experience, or clinical assignment	716	5.0	80.3	4.1	10.6
Join a fraternity/sorority	715	4.2	15.4	60.0	20.4
Participate in student government	716	3.1	19.6	54.7	22.6
Study abroad	710	0.8	46.6	26.2	26.3



IUPUI Profiles of Learning for Undergraduate Success (PLUS)

- Respondents felt most confident they can effectively work with people from different backgrounds (e.g., races, ethnicities, religions, socioeconomic backgrounds, cultural, or sexual orientations) with 85% of respondents reported feeling confident in this PLUS.
- Only slightly more than half (60%) of respondents were confident they can effectively prepare a formal oral presentation or communicate ideas and information, which is the lowest rated of the PLUS.

Profiles of Learning for Undergraduate Success (PLUS)

I feel confident that I can effectively			Not At All	Somewhat			Verv
			Confident	Confident	Neutral	Confident	Confident
	N	Mean		ŀ	Percentage		
Work with people from different backgrounds (e.g., races, ethnicities, religions, socioeconomic backgrounds, cultural, or sexual orientations)	702	4.27	0.6	3.4	11.4	37.9	46.7
Recognize and appreciate cultural differences and initiate interactions with those who are culturally different	701	4.12	0.3	3.9	14.7	45.9	35.2
Advocate for my beliefs in a civil and respectful manner	701	4.11	0.3	3.0	17.0	44.7	35.1
Recognize my own cultural rules and biases	700	4.04	0.6	4.6	15.9	48.0	31.0
Engage in meaningful self-examination and reflection	698	4.01	0.7	5.7	17.8	43.1	32.7
Modify how I approach a problem based on the requirements of the situation	696	3.98	0.1	5.6	16.5	51.6	26.1
Be a meaningful contributor to communities locally and globally	701	3.95	0.6	4.0	22.4	46.1	27.0
Generate new ideas about how to approach an issue	702	3.71	1.7	10.4	22.6	45.4	19.8
Support an argument using appropriate data (quantitative or non-quantitative) data	702	3.68	2.4	12.0	22.1	42.0	21.5
Write a well-organized final report or paper	702	3.61	3.1	14.7	19.7	43.3	19.2
Prepare a formal oral presentation to communicate ideas and information	700	3.57	4.9	13.0	22.3	39.7	20.1

¹⁼Not at All Confident, 2=Somewhat Confident, 3=Neutral, 4=Confident, 5=Very Confident

Hours Spent on Activities

- Slightly more than a quarter of respondents (27%) spent more than 15 hours working for pay off-campus during their first year at IUPUI.
- 82% of respondents reported they spent zero hours during their first year working for pay on-campus.

Hours Spent on Activities

About how many hours did you spend in a typical 7-day week during your first year at IUPUI doing each of the following?										
		0	1-5	6-10	11-15	16-20	21-25	26-30	More than 30	
Danasia a fan alasa (atashin a maadin a	N				Perc	entage				
Preparing for class (studying, reading, writing, doing homework or lab work, analyzing date, rehearsing, and other academic activities)	690	0.4	16.1	24.9	21.9	16.1	10.4	5.8	4.3	
Relaxing and socializing (watching TV, partying, etc.)	688	1.2	23.1	31.1	19.0	14.5	5.8	2.0	3.2	
Interacting with on-line social networks (Facebook, Instagram, Twitter, etc.)	689	5.5	38.5	25.1	13.6	9.0	4.5	1.2	2.6	
Working for pay off-campus	689	50.7	7.1	8.1	7.5	11.0	9.0	3.8	2.8	
Commuting to class (driving, walking, etc.)	688	8.9	52.0	18.2	8.3	5.1	1.6	2.2	3.8	
Taking care of household responsibilities	689	12.3	50.4	19.9	6.8	5.1	1.6	1.7	2.2	
Providing care for dependents living with you (parents, children, spouse, etc.)	687	65.1	16.2	6.1	5.1	3.8	1.6	0.6	1.6	
Participating in co-curricular activities (organizations, campus publications, student government, fraternity or sorority, intercollegiate or intramural sports, etc.)	690	44.2	33.0	11.2	4.3	3.2	2.3	0.7	1.0	
Engaging in volunteer activities	689	47.8	34.0	8.7	3.6	2.9	1.2	0.7	1.2	
Working without pay (unpaid internship) off campus	686	86.4	4.1	2.0	2.9	2.3	1.2	0.6	0.4	
Working for pay on-campus	689	82.0	1.9	5.5	4.8	3.0	1.7	0.6	0.4	

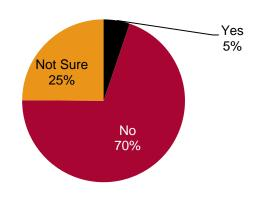


Plans for Next Semester

- 92% of respondents planned to re-enroll at IUPUI next semester.
- 70% of respondents reported they intend not to transfer to another institution.

Intent to Transfer

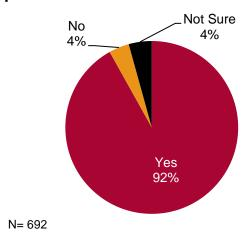
I intend to transfer to another institution?



N= 692

Plan to Re-Enroll at IUPUI Next Semester

I plan to re-enroll at IUPUI next semester?



Reasons Not Returning/Transferring from IUPUI

• The top three reasons respondents indicated they planned not to return to IUPUI next semester were personal emotional/mental health reasons, don't feel like they belong at IUPUI, and lack of sense of community.

Reasons Not Returning/Transferring from IUPUI

Reasons why plan to not return to IUPUI next seme	ester:				
			Not a Reason	Minor Reason	Major Reason
	N	Mean		Percentage	
Personal emotional/mental health reasons	212	1.73	48.6	29.7	21.7
Don't feel like I belong at IUPUI	212	1.73	48.1	30.7	21.2
Lack of sense of community	212	1.71	50.5	27.8	21.7
Lack of campus life and activities	212	1.71	49.5	29.7	20.8
Lack of friends	212	1.67	50.9	30.7	18.4
Difficulty paying for college	212	1.56	63.2	17.5	19.3
Lack of affordable housing alternatives	211	1.55	63.0	19.0	18.0
Family reasons	212	1.42	67.9	22.6	9.4
Don't feel like I belong in my academic major	212	1.40	69.3	21.2	9.4
Don't feel like I belong in my academic school	211	1.38	71.1	19.4	9.5
Moving closer to home	212	1.34	75.9	14.2	9.9
Performed poorly academically	212	1.33	73.6	19.3	7.1
Major not offered	212	1.26	82.1	9.4	8.5
Personal physical health reasons	212	1.22	83.0	12.3	4.7
Other (please specify)	137	1.16	89.1	5.8	5.1
Military commitment	212	1.05	95.8	3.8	0.5

¹⁼Not a Reason, 2=Minor Reason, 3=Major Reason

Other comments:

- Tower dining sucks; main food area is usually bad, most of the grilling staff dont know how to grill and there isnt a place to get water inside tower dining, although there is a water fountain in near the restroom nearby.
- I hate Indiana
- Lack of sports
- Not enough online classes
- not feeling challenged.
- Better amenities.
- Horrible Professors
- Housing opportunities
- I was put in wrong classes and one of my professors was absolutely terrible and graded me harsher than other students because of differences in personal beliefs I think
- In high school I received my associates degree and at Herron that does not matter whatsoever, yet at IUB I can graduate 3 semesters early
- I'm depressed

Reasons Why Planning to Return

Reasons Why Planning to Return

Most important reasons why plan to return (check all that ap	ply)
	N
Major offered	486
Academic support	363
Have friends that attend IUPUI	353
Have a scholarship	332
Close to family	325
Financial aid support	306
Feel like I belong in my academic major	290
Quality of instruction	289
Feel like I belong at IUPUI	282
Family supportive of attending IUPUI	279
Feel like I belong in my academic school	264
The IUPUI Instructors care about me and my goals	242
Feel a sense of community	237
Quality of campus life and activities	200
The IUPUI Staff care about me and my goals	182
Like housing situation	158
Other*	31

^{*}Other comments listed below

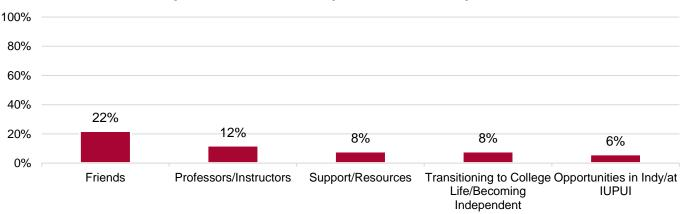
Other comments:

- Rugby
- The technology at SoIC is good.
- I like the student organizations, as well as the campus.
- rowing!
- I LOVE IT HERE
- Swim and academics
- Organizations are very good
- Really good location for wanting to go into medicin
- Alpha Chi Omega
- I live about 15 mins away
- School recognition by companies
- I have everything I need at IUPUI
- Playing Soccer here
- Sports Team
- Soccer Team
- · Hospitals for clinical and major
- Depends on if I move or not
- The School of Nursing (only reason why I am here and only thing that keeps pushing me forward)
- · Offer specific classes I'm interested in taking
- Cheaper option
- All About them Jagz!!!
- My parents are making me complete one year of college.
- Joined a sorority
- Money
- Would be a pain to switch now
- · Already attending
- Roommate
- Raise my GPA

Most Valuable Aspects of IUPUI Experience

Most Valuable Aspects of IUPUI Experience

Top 5 Most Valuable Aspects of IUPUI Experience



622 Comments from 566 Students

Most Valuable Aspects Example Comments

Friends (138 comments)

- I have met life long friends who care about me.
- I've made a couple good friends in my classes
- I really enjoy the fact that I have made so many new friends that all have the same major as me
- The most valuable aspect of my IUPUI experience so far has been the relationships I have made
- Connecting with new people and forming friendships

Professors/Instructors (76 comments)

- Having the support of my professors
- Having very helpful professors that want help me succeed.
- I do like the professors and their commitment to teach. In some ways they go above and beyond high school professors in their level of care
- The advice and teaching I have received from some of my instructors have stuck with me.
- The most valuable aspect of my IUPUI experience has to be the surprising sense of encouragement from the IUPUI instructors. Each professor or mentor that I have come into contact with the past semester wants each one of their students to succeed.

Support/Resources (51 comments)

- The most valuable aspect of my experience here at IUPUI is the amount of opportunities you can get to help you in your classes and even help you on making a resume.
- The amount of resources offered from academic to mental health
- The academic support that they offer.
- I feel like staff truly cared about my well being and my grades. Are willing to help and answer questions whenever I have them.
- The help and resources that are provided.

Transitioning to College Life/Becoming Independent (48 comments)

- Getting the opportunity to be a more independent person
- The most valuable aspect of my IUPUI experience so far is the chance I have been privileged enough to take by attending IUPUI and was given the opportunity of realizing that the fear of going to college is not as scary as it seems. Especially coming in as a first generation college student in my family and not knowing what to expect, but thanks to IUPUI I have realized and can share the idea that college isn't scary at all and you can feel very welcoming here at IUPUI with open arms.
- I would say that just learning what college is all about and how to work with my schedule.
- Being able to make a proper transition into college.
- I have a sense of independence but know I can find help if I need it.

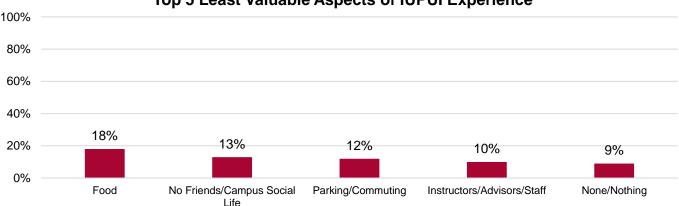
Opportunities in Indianapolis/at IUPUI (40 comments)

- The plethora of opportunities I have at this school!
- The location and size of the campus has been the most valuable aspect of my IUPUI experience. I love that the campus is small but there is a lot happening all the time.
- Opportunities in the city
- Having many resources near me with the big city
- The availability of IU hospitals on/near the campus provides opportunities for a somewhat barren internship field for Biomedical Engineers.

Least Valuable Aspects of IUPUI Experience

Least Valuable Aspects of IUPUI Experience

Top 5 Least Valuable Aspects of IUPUI Experience



545 Comments from 511 Students

Least Valuable Aspects Example Comments

Food (97 comments)

- There's no decent food on campus or in walking distance.
- The least valuable aspect of IUPUI so far is the dining hall in University Tower. I have seen that the quality of the food is not as good as they say it is.
- The tower dining. I'm paying a decent amount of money to eat food that isn't always completely cooked, or it's over cooked. There's a lot of health concerns such as maggots in the food and chunky spoiled liquids.
- The meal plan has been the least valuable aspect because I have classes on the other side of campus around lunch time, so I can't use it. I also don't like how early it closes on the weekends.
- The food/inconsistency of Tower Dining. Sometimes the food is really good, and other times the food is extremely lack-luster.

No friends/Campus Social Life (71 comments)

- I have not found a group of people or a club that I feel a sense of belonging with thus far.
- Lack of social life. Everyone is either in their room or have social friends from high school. No social life exists. I honestly feel IUPUI doesn't live up to its promises
- It's not a very outgoing community, I feel very out of place here in terms of having friends.
- The social life and campus community are nonexistent. There is not much to do and is very hard to feel like I'm supposed to be here if I do not live on campus.
- The lack of activities on the weekends for anything. Most people go home but I do not have that option since I am from out of state.

Parking/Commuting (64 comments)

- The least valuable aspect here at IUPUI is parking. The parking at IUPUI is always full and there is not a lot of lots.
- Least valuable aspect is the parking. For a campus that has over 50% of students commuting, they should have a significant amount of parking. There are so many days when the garages are full, and one day they were all full to the max that I had to get a one day pass to park in a visitor parking garage because all the student parking was overflowing. Basically we just need more parking garages for the amount of students that commute.
- The least valuable aspect thus far at IUPUI that I had was the lack of parking, which caused me to need to come to class super early to get a spot.
- The least valuable part is definitely the commute. Some days are great but others can be a nightmare, with traffic and the
 weather
- The only thing that I get frustrated about is where I can park on campus.

Instructors/Advisors/Staff (55 comments)

- The least valuable experience thus far has been working with instructors that were unprepared or did not seem to pay much attention to the individuality of us as students.
- The least valuable aspect of IUPUI thus far has been how some of my professors decide to lecture in which they will literally read off of the Powerpoint Slides that they have shared with us and not even attempt to engage us through asking of questions or some sort of participation in the class. For them, simply showing up to the class is "participation" which has a point total which I do not agree with at all. Participation should mean more than showing up to the class because there needs to be more interconnectivity.
- Some of the staff seem very uncaring at times.
- My academic advisor did not adequately prepare me for the Honors College requirements and expectations.
- My academic advising sessions were not super helpful, but I was able to get advice from PREPS and other students in my
 major, as well as from instructors and other staff that enabled me to make the best class schedule choices for next semester.

Least Valuable Aspects of IUPUI Experience

None/Nothing (49 comments)

- Nothing is least valuable, because IUPUI is always on up-gradation mode, and betterment.
- I don't think there have been any lesser aspects at IUPUI.
- I have not had any non valuable aspects of IUPUI so far. Everything I have learned, I have made valuable to me in some way.
- I don't have a least valuable aspect.
- Nothing in particular

Where Students Plan to Transfer

What institution do you plan to transfer to and why? (all responses)

Indiana University-Bloomington

- Oh bloomington because I have family that have gone there.
- IU Bloomington because I like it a little better
- IU Bloomington. They are offering more financial aid. Money is extremely important in my academic plan.
- I'd be planning to transfer to IU Bloomington in the fall of 2020 to major in animal behavior, which is not offered at IUPUI.
- Indiana University; they have a better psych program
- IU Bloomington: Because living at home interferes with my studies.
- Indiana university
- IUB
- IU Bloomington- Better student/social life.
- Indiana University Bloomington, this is initially where I wanted to go but my parents convinced me to live at home and give IUPUI a shot and I did not like it.
- IU Bloomington so I can participate in certain extra curricular activities and be closer to my family and friends

Purdue University

- Purdue University In Lafayette, because my major is Pharmaceutical and IUPUI doesn't have pharmacy school.
- Purdue Fort Wayne, Major change and can't afford staying in Indianapolis
- Purdue, it was my original plan
- I am hoping to transfer to Purdue University because I like the program for my major and the bigger campus setting.
- Purdue, love kelley school of business but IUPUI is not for me.

Other

- Ivy Tech
- School of Arts in New York. They have more of diverse film and producing programs and classes. They have more background to give
 me.
- FSU it has the degree courses that I'm looking for.
- HBCU
- A cosmetology school either in Indy or North Carolina
- Marian university because I feel that I would be happier at a small school.
- Columbia College in Chicago IL, a better school that fits my major
- Ball State University
- University of Cincinnati. They have a good program for the major and I've always wanted to attend a university out of state.
- University of Illinois, IUPUI does not provide the campus life that I am looking for in a college
- Valparaiso University to be closer to home and at a smaller college
- I plan to attend St. Mary's College because I feel it is the perfect size, there are much more opportunities academically and a better sense of community within the campus. The housing situation here is impossible to feel like I belong, and this is heart breaking for a new Freshman. It is one of the main reasons why I do not want to stay here.
- I am transferring to IU Southeast because I do not enjoy the atmosphere in Indianapolis.
- Marian, emotional reasons

No Institution Given

- I don't know yet
- · it's boring here, dont want to spend money here anymore, this isn't my purpose in life
- Not sure where yet. IUPUI hasn't treated me well.

Comparisons Between Underrepresented and Not Underrepresented Groups

- For <u>underrepresented</u> respondents the most important reason they planned not to return for their second semester was a lack of campus life and activities.
- The most important reason <u>not underrepresented</u> respondents reported planning to not return to IUPUI in their second semester was personal emotional/mental health reasons.

Reasons planning not to return ranked from	m most important reason to least important re	eason
All Respondents (N=212)	Underrepresented* (N=43)	Not Underrepresented (N=169)
Personal emotional/mental health reasons	Lack of campus life and activities	Personal emotional/mental health reasons
Don't feel like I belong at IUPUI	Don't feel like I belong at IUPUI	Lack of sense of community
Lack of sense of community	Lack of sense of community	Don't feel like I belong at IUPUI
Lack of campus life and activities	Personal emotional/mental health reasons	Lack of friends
Lack of friends	Lack of affordable housing alternatives	Lack of campus life and activities
Difficulty paying for college	Difficulty paying for college	Difficulty paying for college
Lack of affordable housing alternatives	Lack of friends	Lack of affordable housing alternatives
Family reasons	Family reasons	Don't feel like I belong in my academic major
Don't feel like I belong in my academic major	Performed poorly academically	Family reasons
Don't feel like I belong in my academic school	Major not offered	Don't feel like I belong in my academic school
Moving closer to home	Don't feel like I belong in my academic major	Moving closer to home
Performed poorly academically	Personal physical health reasons	Performed poorly academically
Major not offered	Don't feel like I belong in my academic school	Major not offered
Personal physical health reasons	Moving closer to home	Personal physical health reasons
Other (please specify)	Other (please specify)	Other (please specify)
Military commitment	Military commitment	Military commitment

^{*}Underrepresented includes Black/African American, Hispanic/Latinx, Native Hawaiian/Pacific Islander, and American Indian/Alaska Native respondents

Black/African American Respondents

	All Respondents	All Invited
Female	45 (66.2%)	217 (64.0%)
Male	23 (33.8%)	122 (36.0%)
Liberal Arts	11 (16.2%)	25 (7.4%)
ENGT	5 (7.3%)	20 (5.9%)
Science	6 (8.8%)	19 (5.6%)
Business	0 (0.0%)	2 (0.6%)
Health & Human Sciences	4 (5.9%)	13 (3.8%)
Informatics	2 (2.9%)	10 (2.9%)
Education	0 (0.0%)	1 (0.3%)
SPEA	0 (0.0%)	3 (0.9%)
Public Health	0 (0.0%)	2 (0.6%)
Herron	0 (0.0%)	5 (1.5%)
University College	40 (58.8%)	235 (69.3%)
Philanthropy	0 (0.0%)	2 (0.6%)
	N 68	339

Black/African American Respondent Sense of Belonging

Please rate your level of agree	ement wit	th each sta	atement.						
			Strongly Disagree	Moderately Disagree	Slightly Disagree	Neither Disagree nor Agree	Slightly Agree	Moderately Agree	Strongly Agree
	N	Mean				Percentages			
The IUPUI campus community has made me feel welcome	66	5.70	1.5	4.5	1.5	7.6	16.7	36.4	31.8
I feel a sense of belonging to IUPUI	68	5.26	4.4	2.9	8.8	7.4	19.1	36.8	20.6
I feel like there is a community I belong to at IUPUI	64	5.25	1.6	6.3	7.8	7.8	21.9	35.9	18.8
I have a network of peer support at IUPUI	65	5.23	6.2	6.2	3.1	9.2	18.5	32.3	24.6
I feel that I am a member of the IUPUI community	68	5.21	5.9	4.4	4.4	8.8	23.5	30.9	22.1
I feel that I fit right in on campus	66	5.21	4.5	3.0	10.6	4.5	22.7	34.8	19.7
I see myself as part of the IUPUI community	67	5.21	4.5	6.0	6.0	7.5	22.4	31.3	22.4
I feel a sense of belonging within the school of my academic major	65	5.15	6.2	4.6	4.6	16.9	15.4	24.6	27.7
I have formed close friendships with other students attending IUPUI	65	5.11	9.2	6.2	1.5	12.3	18.5	23.1	29.2
My experience with IUPUI is aligned with my expectations in terms of what the college experience should be	68	4.90	7.4	5.9	7.4	17.6	17.6	19.1	25.0
I have formed close friendships with other students in my academic major or school	65	4.68	10.8	9.2	9.2	12.3	12.3	23.1	23.1

¹⁼Strongly Disagree, 2=Moderately Disagree, 3=Slightly Disagree, 4=Neither Disagree nor Agree, 5=Slightly Agree, 6=Moderately Agree, 7=Strongly Agree

$\label{lem:black-African American Respondent Organizational Commitment and Self-Efficacy$

Please rate your level of agree	Please rate your level of agreement with each statement										
	N	Mean	Strongly Disagree	Moderately Disagree	Slightly Disagree	Neither Disagree nor Agree Percentages	Slightly Agree	Moderately Agree	Strongly Agree		
Laws revealed to tall others I	TN	IVICALI				i ciccillages					
I am proud to tell others I am going to school here	64	5.91	3.1	1.6	4.7	9.4	6.3	23.4	51.6		
I am extremely glad that I chose IUPUI over other colleges	64	5.52	6.3	1.6	4.7	7.8	17.2	26.6	35.9		
It is important for me to graduate from IUPUI (e.g., rather than from another university)	64	5.53	6.3	1.6	3.1	14.1	12.5	21.9	40.6		

¹⁼Strongly Disagree, 2=Moderately Disagree, 3=Slightly Disagree, 4=Neither Disagree nor Agree, 5=Slightly Agree, 6=Moderately Agree, 7=Strongly Agree

Rate yourself on each of the following traits as compared to the average person your age								
			Lowest 10%	Below Average	Average	Above Average	Highest 10%	
	N	Mean			Percentages			
Ability to work with others that are different from you	63	3.90	0.0	1.6	31.7	41.3	25.4	
Academic ability	63	3.60	0.0	3.2	44.4	41.3	11.1	
Ability to seek out appropriate academic help	62	3.53	1.6	14.5	33.9	29.0	21.0	
Self-confidence (related to intellectual or academic activities)	62	3.50	1.6	6.5	48.4	27.4	16.1	
Writing ability	62	3.47	0.0	6.5	46.8	40.3	6.5	
Motivation for college work	62	3.45	3.2	3.2	53.2	25.8	14.5	
Leadership ability	61	3.44	3.3	9.8	42.6	27.9	16.4	
Physical health	62	3.42	1.6	6.5	51.6	29.0	11.3	
Ability to manage finances	62	3.37	1.6	21.0	30.6	32.3	14.5	
Self-confidence (related to social activities)	62	3.34	3.2	16.1	38.7	27.4	14.5	
Mathematical ability	62	3.15	3.2	17.7	43.5	32.3	3.2	
Emotional health	62	3.15	4.8	16.1	46.8	24.2	8.1	
Study skills	61	2.93	3.3	23.0	50.8	23.0	0.0	

¹⁼Lowest 10%, 2=Below Average, 3=Average, 4=Above Average, 5=Highest 10%

Black/African American Respondent Growth Mindset/Support

Please rate your level of agreement	t with e	ach state	ement						
			Strongly Disagree	Moderately Disagree	Slightly Disagree	Neither Disagree nor Agree	Slightly Agree	Moderately Agree	Strongly Agree
	N	Mean				Percentages			
There are instructors at IUPUI who care about my learning	61	6.07	1.6	0.0	0.0	8.2	14.8	29.5	45.9
I believe that I can improve my academic ability if I work hard enough	62	6.05	3.2	1.6	1.6	4.8	14.5	17.7	56.5
I have been encouraged by an instructor	61	5.82	1.6	0.0	3.3	8.2	21.3	27.9	37.7
An instructor has provided useful and clear feedback on my learning	61	5.80	1.6	0.0	4.9	9.8	18.0	24.6	41.0
There are instructors/staff at IUPUI who want to help me attain my personal goals	61	5.66	1.6	1.6	3.3	13.1	21.3	21.3	37.7
There are instructor/staff at IUPUI who care about me as a person	61	5.51	1.6	3.3	3.3	19.7	14.8	21.3	36.1
Most staff at IUPUI seem to believe that students have a certain amount of academic ability and that students really can't do much to change it*	62	4.39	6.5	8.1	14.5	29.0	11.3	14.5	16.1
You have a certain amount of academic ability and you really can't do much to change it*	61	4.28	9.8	11.5	13.1	19.7	16.4	11.5	18.0
Most instructors at IUPUI seem to believe that students have a certain amount of academic ability and that students really can't do much to change it*	61	4.20	9.8	8.2	14.8	29.5	11.5	9.8	16.4
My fellow students at IUPUI seem to believe that students have a certain amount of academic ability and that students really can't do much to change it.*	61	4.02	4.9	9.8	29.5	24.6	9.8	8.2	13.1

¹⁼Strongly Disagree, 2=Moderately Disagree, 3=Slightly Disagree, 4=Neither Disagree nor Agree, 5=Slightly Agree, 6=Moderately Agree, 7=Strongly Agree

Black/African American Respondent Satisfaction of Services/Experiences at IUPUI

Rate your level of satisfaction in the following are	eas:						
			Very Dissatisfied	Dissatisfied	Neutral	Satisfied	Very Satisfied
	N	Mean		Pei	rcentages		
Quality of technology in the classroom to promote learning	58	3.90	1.7	1.7	22.4	53.4	20.7
Peer mentoring experiences	56	4.09	0.0	3.6	21.4	37.5	37.5
Overall academic experience at IUPUI	58	3.91	0.0	5.2	22.4	48.3	24.1
Quality of classroom environment (lighting, heating/cooling, cleanliness, comfort of seats, etc.)	59	3.93	0.0	5.1	27.1	37.3	30.5
The general helpfulness of IUPUI staff	59	3.97	1.7	3.4	27.1	32.2	35.6
Opportunities to join clubs/organizations	59	3.76	5.1	3.4	27.1	39.0	25.4
Overall quality of instructors/faculty members at IUPUI	58	3.93	0.0	5.2	27.6	36.2	31.0
Academic advising in your major department or school	57	3.98	0.0	3.5	22.8	45.6	28.1
Campus activities and events	57	3.56	5.3	7.0	33.3	35.1	19.3
Tutoring, Coaching, and other academic support services	56	3.88	0.0	1.8	33.9	39.3	25.0
Information about career and job opportunities	58	3.91	0.0	5.2	25.9	41.4	27.6
Career Services in your major department or school	53	3.81	0.0	5.7	30.2	41.5	22.6
Academic advising in University College	55	3.80	1.8	9.1	20.0	45.5	23.6
Career Services in University College	52	3.81	0.0	3.8	34.6	38.5	23.1
Overall social experiences at IUPUI	58	3.47	3.4	13.8	31.0	36.2	15.5
Availability of on-campus housing	50	3.24	8.3	14.6	35.4	29.2	12.5
On-campus job	49	3.06	12.2	10.2	44.9	24.5	8.2
Quality of on-campus housing	48	3.23	6.0	18.0	36.0	26.0	14.0
Quality of Food Services/Options	56	2.89	21.4	12.5	33.9	19.6	12.5

¹⁼Very Dissatisfied, 2=Dissatisfied, 3=Neutral, 4=Satisfied, 5=Very Satisfied


Which of the following have you done or do you plan to do before you graduate from IUPUI?									
		Done	Plan to Do	Do Not Plan to Do	Have Not Decided				
	N		Pero	centage					
Join a fraternity/sorority	58	1.7	36.2	44.8	17.2				
Participate in student government	58	1.7	36.2	50.0	12.1				
Work on a research project with a faculty member outside of course or program requirements	58	8.6	53.4	6.9	31.0				
Study abroad	58	0.0	62.1	13.8	24.1				
Get a job on-campus	57	5.3	57.9	14.0	22.8				
Complete an electronic portfolio	58	24.1	53.4	10.3	12.1				
Practicum, internship, field experience, co-op experience, or clinical assignment	58	3.4	82.8	1.7	12.1				
Participate in a learning community or some other formal program where groups of students take two or more classes together	58	41.4	34.5	8.6	15.5				
Participate in student club or organization	58	32.8	56.9	3.4	6.9				
Community service or volunteer work	58	34.5	53.4	1.7	10.3				

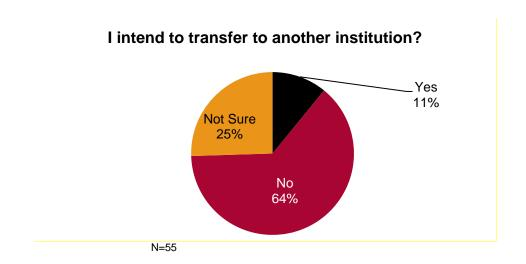
I feel confident that I can effectively							
			Not At All Confident	Somewhat Confident	Neutral	Confident	Very Confident
	N	Mean	Comident		Percentage	Connaent	Comident
Recognize and appreciate cultural differences and initiate interactions with those who are culturally different	57	4.18	0.0	0.0	21.1	40.4	38.6
Work with people from different backgrounds (e.g., races, ethnicities, religions, socioeconomic backgrounds, cultural, or sexual orientations)	57	4.14	0.0	1.8	22.8	35.1	40.4
Advocate for my beliefs in a civil and respectful manner	57	4.04	0.0	0.0	28.1	40.4	31.6
Recognize my own cultural rules and biases	57	4.02	0.0	1.8	28.1	36.8	33.3
Engage in meaningful self-examination and reflection	57	4.02	0.0	3.5	22.8	42.1	31.6
Modify how I approach a problem based on the requirements of the situation	56	3.93	0.0	3.6	26.8	42.9	26.8
Be a meaningful contributor to communities locally and globally	57	3.82	0.0	3.5	36.8	33.3	26.3
Write a well-organized final report or paper	57	3.63	1.8	7.0	36.8	35.1	19.3
Prepare a formal oral presentation to communicate ideas and information	57	3.60	3.5	8.8	33.3	33.3	21.1
Generate new ideas about how to approach an issue	57	3.58	0.0	12.3	33.3	38.6	15.8
Support an argument using appropriate data (quantitative or non-quantitative) data	57	3.56	0.0	12.3	35.1	36.8	15.8

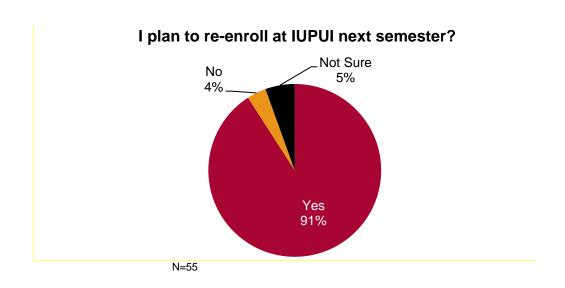
¹⁼Not at All Confident, 2=Somewhat Confident, 3=Neutral, 4=Confident, 5=Very Confident

Black/African American Respondent Hours Spent on Activities

About how many hours did you spend in a typi	cai <i>i</i> -u	ay week t	auring your	ilist year a	at for or do	ing cacinoi	tile followii	ıg:	More
		0	1-5	6-10	11-15	16-20	21-25	26-30	than 30
Preparing for class (studying, reading, writing, doing homework or lab work, analyzing date, rehearsing, and other	N 55	0.0	9.1	29.1	25.5	entage 16.4	9.1	7.3	3.6
academic activities) Relaxing and socializing (watching TV, partying, etc.)	55	0.0	29.1	25.5	21.8	14.5	5.5	3.6	0.0
Interacting with on-line social networks (Facebook, Instagram, Twitter, etc.)	55	9.1	29.1	23.6	20.0	9.1	3.6	0.0	5.5
Working for pay off-campus	55	50.9	1.8	5.5	16.4	9.1	7.3	7.3	1.8
Commuting to class (driving, walking, etc.)	55	10.9	36.4	9.1	14.5	16.4	3.6	1.8	7.3
Taking care of household responsibilities	55	16.4	40.0	18.2	10.9	5.5	3.6	1.8	3.6
Providing care for dependents living with you (parents, children, spouse, etc.)	54	51.9	13.0	11.1	9.3	5.6	3.7	1.9	3.7
Participating in co-curricular activities (organizations, campus publications, student government, fraternity or sorority, intercollegiate or intramural sports, etc.)	55	32.7	38.2	16.4	5.5	1.8	3.6	1.8	0.0
Engaging in volunteer activities	55	45.5	25.5	9.1	7.3	3.6	3.6	1.8	3.6
Working without pay (unpaid internship) off campus	54	81.5	1.9	3.7	5.6	3.7	3.7	0.0	0.0
Working for pay on-campus	54	79.6	0.0	5.6	7.4	3.7	1.9	1.9	0.0







Black/African American Respondent Plans for Next Semester

			Not a Reason	Minor Reason	Major Reason
	N	Mean		Percentage	
Lack of campus life and activities	19	1.95	47.4	10.5	42.1
Difficulty paying for college	19	1.79	57.9	5.3	36.8
Lack of affordable housing alternatives	19	1.74	52.6	21.1	26.3
Personal emotional/mental health reasons	19	1.74	57.9	10.5	31.6
Don't feel like I belong at IUPUI	19	1.74	52.6	21.1	26.3
Lack of sense of community	19	1.74	57.9	10.5	31.6
Lack of friends	19	1.63	57.9	21.1	21.1
Family reasons	19	1.37	78.9	5.3	15.8
Performed poorly academically	19	1.32	73.7	21.1	5.3
Personal physical health reasons	19	1.21	84.2	10.5	5.3
Don't feel like I belong in my academic major	19	1.16	89.5	5.3	5.3
Don't feel like I belong in my academic school	19	1.16	89.5	5.3	5.3
Major not offered	19	1.11	94.7	0.0	5.3
Moving closer to home	19	1.05	94.7	5.3	0.0
Military commitment	19	1.00	100.0	0.0	0.0
Other (please specify)	12	1.00	100.0	0.0	0.0

¹⁼Not a Reason, 2=Minor Reason, 3=Major Reason

Most important reasons why plan to return (check all that ap	ply):
	N
Financial aid support	31
Academic support	30
Major offered	29
Close to family	26
Have a scholarship	25
Have friends that attend IUPUI	24
Feel like I belong in my academic major	20
The IUPUI instructors care about me and my goals	19
Feel like I belong at IUPUI	17
Family supportive of attending IUPUI	17
Like housing situation	17
Feel a sense of community	16
Quality of instruction	15
Feel like I belong in my academic school	15
Quality of campus life and activities	14
The IUPUI staff care about me and my goals	14
Other*	2

^{*}Other comments listed below

Other Reasons Plan to Return

- Joined a sorority
- Money

Hispanic/Latinx Respondents

	All Respondents	All Invited
Female	77 (73.3%)	321 (63.8%)
Male	28 (26.7%)	182 (36.2%)
Liberal Arts	8 (7.6%)	23 (4.6%)
ENGT	5 (4.8%)	37 (7.3%
Science	7 (6.7%)	31 (6.2%)
Business	4 (3.8%)	11 (2.2%)
Health & Human Sciences	3 (2.9%)	13 (2.6%)
Informatics	1 (1.0%)	9 (1.8%)
Education	1 (1.0%)	3 (0.6%)
SPEA	4 (3.8%)	10 (2.0%)
Public Health	0 (0.0%)	1 (0.2%)
Herron	1 (1.0%)	15 (3.0%)
University College	70 (66.7%)	346 (68.8%)
Dentistry	0 (0.0%)	1 (0.2%)
	N 105	503

Hispanic/Latinx Respondent Sense of Belonging

Please rate your level of agre	ement wit	th each sta	atement						
	N	Mean	Strongly Disagree	Moderately Disagree	Slightly Disagree	Neither Disagree nor Agree Percentages	Slightly Agree	Moderately Agree	Strongly Agree
The IUPUI campus	IN	Mean				1 ercentages			
community has made me feel welcome	105	6.03	1.9	1.0	3.8	4.8	10.5	30.5	47.6
I see myself as part of the IUPUI community	105	5.82	1.9	1.9	3.8	4.8	18.1	31.4	38.1
I feel a sense of belonging to IUPUI	105	5.81	2.9	1.9	1.9	3.8	19.0	35.2	35.2
I feel that I fit right in on campus	105	5.77	2.9	1.0	1.9	9.5	16.2	32.4	36.2
I have formed close friendships with other students attending IUPUI	103	5.70	1.9	3.9	5.8	3.9	17.5	29.1	37.9
I feel like there is a community I belong to at IUPUI	103	5.69	1.9	0.0	3.9	9.7	19.4	35.9	39.1
I feel a sense of belonging within the school of my academic major	103	5.67	1.0	2.9	3.9	6.8	26.2	24.3	35.0
I feel that I am a member of the IUPUI community	105	5.63	2.9	2.9	2.9	6.7	21.0	32.4	31.4
I have a network of peer support at IUPUI	103	5.62	1.9	1.9	3.9	11.7	18.4	29.1	33.0
I have formed close friendships with other students in my academic major or school	103	5.50	2.9	4.9	3.9	10.7	15.5	29.1	33.0
My experience with IUPUI is aligned with my expectations in terms of what the college experience should be	105	5.43	1.9	2.9	10.5	8.6	20.0	23.8	32.4

¹⁼Strongly Disagree, 2=Moderately Disagree, 3=Slightly Disagree, 4=Neither Disagree nor Agree, 5=Slightly Agree, 6=Moderately Agree, 7=Strongly Agree

Please rate your level of agree	ement wit	h each sta	atement.						
	Strongly Disagree	Moderately Disagree	Slightly Disagree	Neither Disagree nor Agree	Slightly Agree	Moderately Agree	Strongly Agree		
	N	Mean		<u>"</u>		Percentages			,
I am proud to tell others I am going to school here	102	6.13	2.0	1.0	2.9	2.9	12.7	24.5	53.9
I am extremely glad that I chose IUPUI over other colleges	102	5.92	2.9	2.9	2.9	3.9	11.8	28.4	47.1
It is important for me to graduate from IUPUI (e.g., rather than from another university)	102	5.91	2.0	1.0	1.0	15.7	10.8	19.6	50.0

¹⁼Strongly Disagree, 2=Moderately Disagree, 3=Slightly Disagree, 4=Neither Disagree nor Agree, 5=Slightly Agree, 6=Moderately Agree, 7=Strongly Agree

			Lowest 10%	Below Average	Average	Above Average	Highest 10%
	N	Mean			Percentages		
Ability to work with others that are different from you	101	3.94	0.0	0.0	30.7	44.6	24.8
Academic ability	101	3.58	0.0	3.0	42.6	47.5	6.9
Ability to seek out appropriate academic help	101	3.52	0.0	10.9	39.6	35.6	13.9
Leadership ability	101	3.47	0.0	11.9	43.6	30.7	13.9
Motivation for college work	101	3.45	1.0	8.9	45.5	33.7	10.9
Self-confidence (related to intellectual or academic activities)	101	3.38	3.0	9.9	45.5	29.7	11.9
Writing ability	101	3.31	0.0	6.9	61.4	25.7	5.9
Self-confidence (related to social activities)	101	3.30	3.0	12.9	45.5	28.7	9.9
Mathematical ability	101	3.24	3.0	12.9	47.5	30.7	5.9
Ability to manage finances	101	3.22	3.0	17.8	46.5	19.8	12.9
Physical health	101	3.18	1.0	13.9	57.4	21.8	5.9
Study skills	101	3.14	3.0	13.9	55.4	21.8	5.9
Emotional health	101	2.99	5.0	23.8	45.5	18.8	6.9

¹⁼Lowest 10%, 2=Below Average, 3=Average, 4=Above Average, 5=Highest 10%

Hispanic/Latinx Respondent Growth Mindset/Support

Please rate your level of agreemen	t with e	ach stat	ement.						
	N	Mean	Strongly Disagree	Moderately Disagree	Slightly Disagree	Neither Disagree nor Agree	Slightly Agree	Moderately Agree	Strongly Agree
I believe that I can improve my	IN	iviean				Percentages			
academic ability if I work hard enough	101	6.40	0.0	0.0	0.0	4.0	10.9	26.7	58.4
There are instructors at IUPUI who care about my learning	101	6.08	0.0	1.0	0.0	5.9	19.8	29.7	43.6
There are instructors/staff at IUPUI who want to help me attain my personal goals	100	5.91	0.0	1.0	1.0	12.0	19.0	26.0	41.0
An instructor has provided useful and clear feedback on my learning	101	5.79	1.0	2.0	1.0	8.9	24.8	24.8	37.6
I have been encouraged by an instructor	101	5.73	0.0	1.0	4.0	11.9	22.8	24.8	35.6
There are instructor/staff at IUPUI who care about me as a person	101	5.69	0.0	0.0	4.0	15.8	21.8	23.8	34.7
Most staff at IUPUI seem to believe that students have a certain amount of academic ability and that students really can't do much to change it*	100	4.53	7.9	6.9	9.9	25.7	15.8	16.8	16.8
Most instructors at IUPUI seem to believe that students have a certain amount of academic ability and that students really can't do much to change it*	100	4.40	9.9	5.9	12.9	26.7	9.9	19.8	14.9
My fellow students at IUPUI seem to believe that students have a certain amount of academic ability and that students really can't do much to change it.*	100	4.32	8.9	7.9	14.9	26.7	9.9	15.8	15.8
You have a certain amount of academic ability and you really can't do much to change it*	100	4.31	12.9	5.0	16.8	12.9	22.8	12.9	16.8

¹⁼Strongly Disagree, 2=Moderately Disagree, 3=Slightly Disagree, 4=Neither Disagree nor Agree, 5=Slightly Agree, 6=Moderately Agree, 7=Strongly Agree

Hispanic/Latinx Respondent Satisfaction of Services/Experiences at IUPUI

Rate your level of satisfaction in the following are	as:						
			Very Dissatisfied	Dissatisfied	Neutral	Satisfied	Very Satisfied
	N	Mean		Pe	rcentages		
Overall academic experience at IUPUI	97	4.27	0.0	3.1	10.3	43.3	43.3
Academic advising in your major department or school	93	4.24	0.0	3.2	15.1	36.6	45.2
The general helpfulness of IUPUI staff	96	4.22	0.0	4.2	10.4	44.8	40.6
Overall quality of instructor/faculty members at IUPUI	96	4.08	0.0	5.2	14.6	46.9	33.3
Quality of technology in the classroom to promote learning	96	4.06	1.0	3.1	17.7	44.8	33.3
Quality of classroom environment (lighting, heating/cooling, cleanliness, comfort of seats, etc.)	96	4.05	2.1	2.1	18.8	42.7	34.4
Peer mentoring experiences	94	4.04	0.0	5.3	18.1	43.6	33.0
Campus activities and events	96	4.04	2.1	1.0	24.0	36.5	36.5
Opportunities to join clubs/organizations	96	4.04	1.0	3.1	22.9	36.5	36.5
Career Services in your major department or school	93	4.03	0.0	4.3	21.5	40.9	33.3
Information about career and job opportunities	98	4.02	1.0	5.1	19.4	39.8	34.7
Academic advising in University College	91	4.01	0.0	5.5	23.1	36.3	35.2
Overall social experiences at IUPUI	96	3.96	1.0	7.3	21.9	34.4	35.4
Tutoring, Coaching, and other academic support services	95	3.92	0.0	3.2	31.6	35.8	29.5
Career Services in University College	86	3.91	0.0	5.8	29.1	33.7	31.4
Availability of on-campus housing	78	3.50	2.6	12.8	33.3	34.6	16.7
Quality of on-campus housing	74	3.42	2.7	13.5	40.5	25.7	17.6
Quality of Food Services/Options	91	3.37	12.1	11.0	26.4	28.6	22.0
On-campus jobs	77	3.27	5.2	13.0	48.1	16.9	16.9

¹⁼Very Dissatisfied, 2=Dissatisfied, 3=Neutral, 4=Satisfied, 5=Very Satisfied

Latinx High-Impact Practices and Profiles of Learning for Undergraduate Success

Which of the following have you done or do you plan to do before	ore you	graduate from	om IUPUI?		
		Done	Plan to Do	Do Not Plan to Do	Have Not Decided
	N		Perd	centage	
Participate in a learning community or some other formal program where groups of students take two or more classes together	93	38.7	37.6	10.8	12.9
Community service or volunteer work	93	35.5	50.5	3.2	10.8
Participate in student club or organization	93	26.9	51.6	6.5	15.1
Complete an electronic portfolio	92	21.7	50.0	10.9	17.4
Get a job on-campus	93	9.7	46.2	19.4	24.7
Join a fraternity/sorority	92	4.3	21.7	46.7	27.2
Work on a research project with a faculty member outside of course or program requirements	93	4.3	54.8	12.9	28.0
Practicum, internship, field experience, co-op experience, or clinical assignment	93	2.2	84.9	4.3	8.6
Participate in student government	93	1.1	18.3	46.2	34.4
Study abroad	91	0.0	50.5	19.8	29.7

I feel confident that I can effectively							.,
			Not At All Confident	Somewhat Confident	Neutral	Confident	Very Confident
	N	Mean		F	Percentage		
Work with people from different backgrounds (e.g., races, ethnicities, religions, socioeconomic backgrounds, cultural, or sexual orientations)	92	4.34	0.0	2.2	13.0	33.7	51.1
Recognize and appreciate cultural differences and initiate interactions with those who are culturally different	92	4.25	0.0	2.2	10.9	46.7	40.2
Advocate for my beliefs in a civil and respectful manner	92	4.17	0.0	0.0	17.4	47.8	34.8
Recognize my own cultural rules and biases	92	4.11	0.0	2.2	17.4	47.8	32.6
Be a meaningful contributor to communities locally and globally	92	4.07	0.0	1.1	23.9	42.4	32.6
Engage in meaningful self-examination and reflection	92	4.03	0.0	4.3	23.9	35.9	35.9
Modify how I approach a problem based on the requirements of the situation	89	4.01	0.0	4.5	21.3	42.7	31.5
Generate new ideas about how to approach an issue	92	3.70	0.0	9.8	30.4	40.2	19.6
Support an argument using appropriate data (quantitative or non-quantitative) data	92	3.62	2.2	12.0	25.0	43.5	17.4
Write a well-organized final report or paper	92	3.49	2.2	17.4	25.0	40.2	15.2
Prepare a formal oral presentation to communicate ideas and information	92	3.42	5.4	16.3	26.1	34.8	17.4

¹⁼Not at All Confident, 2=Somewhat Confident, 3=Neutral, 4=Confident, 5=Very Confident

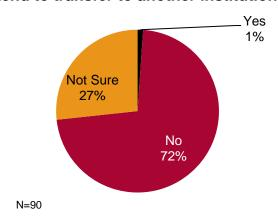
Hispanic/Latinx Respondent Hours Spent on Activities

About how many hours did you spend in a typical 7-day week during your first year at IUPUI doing each of the following?									
		0	1-5	6-10	11-15	16-20	21-25	26-30	More than 30
	N				Perc	entage			
Preparing for class (studying, reading, writing, doing homework or lab work, analyzing date, rehearsing, and other academic activities)	89	0.0	18.0	33.7	22.5	5.6	12.4	3.4	4.5
Relaxing and socializing (watching TV, partying, etc.)	88	1.1	23.9	36.4	15.9	9.1	10.2	0.0	3.4
Interacting with on-line social networks (Facebook, Instagram, Twitter, etc.)	89	4.5	37.1	27.0	14.6	6.7	3.4	2.2	4.5
Working for pay off-campus	89	46.1	4.5	12.4	11.2	12.4	6.7	4.5	2.2
Commuting to class (driving, walking, etc.)	89	3.4	50.6	25.8	4.5	5.6	2.2	2.2	5.6
Taking care of household responsibilities	89	12.4	46.1	18.0	7.9	9.0	2.2	0.0	4.5
Providing care for dependents living with you (parents, children, spouse, etc.)	89	55.1	15.7	12.4	6.7	5.6	1.1	0.0	3.4
Participating in co-curricular activities (organizations, campus publications, student government, fraternity or sorority, intercollegiate or intramural sports, etc.)	89	48.3	33.7	7.9	3.4	2.2	3.4	0.0	1.1
Engaging in volunteer activities	89	44.9	36.0	11.2	2.2	2.2	1.1	0.0	2.2
Working without pay (unpaid internship) off campus	89	87.6	3.4	4.5	1.1	1.1	1.1	0.0	1.1
Working for pay on-campus	89	83.1	1.1	3.4	3.4	6.7	1.1	0.0	1.1

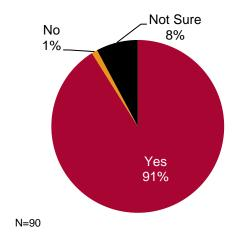


Hispanic/Latinx Respondent Plans for Next Semester

I intend to transfer to another institution?



I plan to re-enroll at IUPUI next semester?



Hispanic/Latinx Respondent Plans for Next Semester

Reasons why plan to not return to IUPUI next seme	ester:				
			Not a Reason	Minor Reason	Major Reason
	N	Mean		Percentage	
Lack of campus life and activities	24	1.88	41.7	29.2	29.2
Don't feel like I belong at IUPUI	24	1.75	37.5	50.0	12.5
Lack of sense of community	24	1.58	54.2	33.3	12.5
Personal emotional/mental health reasons	24	1.54	58.3	29.2	12.5
Lack of friends	24	1.50	58.3	33.3	8.3
Lack of affordable housing alternatives	24	1.50	58.3	33.3	8.3
Difficulty paying for college	24	1.42	66.7	25.0	8.3
Family reasons	24	1.38	62.5	37.5	0.0
Major not offered	24	1.38	70.8	20.8	8.3
Don't feel like I belong in my academic major	24	1.33	70.8	25.0	4.2
Don't feel like I belong in my academic school	24	1.29	75.0	20.8	4.2
Performed poorly academically	24	1.25	75.0	25.0	0.0
Personal physical health reasons	24	1.25	79.2	16.7	4.2
Moving closer to home	24	1.21	79.2	20.8	0.0
Other (please specify)	13	1.15	84.6	15.4	0.0
Military commitment	24	1.08	91.7	8.3	0.0

1=Not a Reason, 2=Minor Reason, 3=Major Reason

Most important reasons why plan to return (check all that app	oly)
	N
Major offered	67
Academic support	56
Financial aid support	52
Have a scholarship	50
Close to family	50
Have friends that attend IUPUI	47
Feel like I belong at IUPUI	45
Feel like I belong in my academic major	40
Quality of instruction	39
Feel like I belong in my academic school	38
The IUPUI instructors care about me and my goals	37
Family supportive of attending IUPUI	36
Feel a sense of community	35
Quality of campus life and activities	27
The IUPUI staff care about me and my goals	24
Like housing situation	13
Other*	1



Jessicah Rauch

Institutional Research Coordinator
Institutional Research and Decision Support
317-278-2047
jtrauch@iupui.edu

301 University Boulevard, INAD 4053 Indianapolis, IN 46202